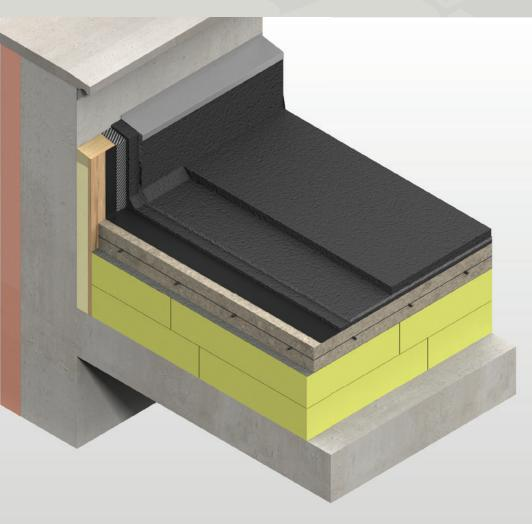
# Kingspan GreenGuard® Car Park Decks

### INSULATION FOR CAR PARK DECKS



- High performance rigid extruded polystyrene insulation – thermal conductivities as low as 0.034 W/m·K
- High compressive strength withstands vehicle loads
- Resistant to the passage of water vapour
- Easy to handle and install
- Ideal for new build and refurbishment
- Non-deleterious material
- Manufactured with a blowing agent that has zero ODP and low GWP





# Typical Constructions and U-values

#### Assumptions

The U-values in the tables that follow have been calculated, under a management system certified to the BBA Scheme



for Assessing the Competency of Persons to Undertake U–value and Condensation Risk Calculations, using the method detailed in BS EN ISO 6946: 2017 / I.S. EN ISO 6946: 2007 (Building components and building elements. Thermal resistance and thermal transmittance. Calculation methods), and using the conventions set out in BR 443 (Conventions for U–value calculations). They U–values in the tables that follow are valid for the constructions shown in the details immediately above each table.

- NB For the purposes of these calculations the standard of workmanship has been assumed good, and therefore the correction factor for air gaps has been ignored.
- NB The figures quoted are for guidance only. A detailed U-value calculation together with condensation risk analysis should be completed for each project.
- NB If your construction is different from those specified, and / or to gain a comprehensive U-value calculation along with a condensation risk analysis for your project, please consult the Kingspan Insulation Technical Service Department for assistance (see rear cover).

#### U-value Table Key

Where an  $\mathbf{X}$  is shown, the U-value is higher than the worst of the maximum new build area weighted average U-values allowed by the:

- 2013 editions of Approved Documents L to the Building Regulations for England;
- 2014 editions of Approved Documents L to the Building Regulations for Wales;
- 2015 editions of Technical Handbooks Section 6 to the Building Standards for Scotland;
- 2012 editions of Technical Booklets F1 & F2 to the Building Regulations for Northern Ireland; and
- 2011 edition of Technical Guidance Document L (Dwellings) and 2008 edition of Technical Guidance Document L (Buildings other than Dwellings) to the Building Regulations for the Republic of Ireland.

### Parking Decks, Cars and Light Commercial Vehicles (Non HGV)

(Maximum Individual Wheel Load - 1 Tonne)

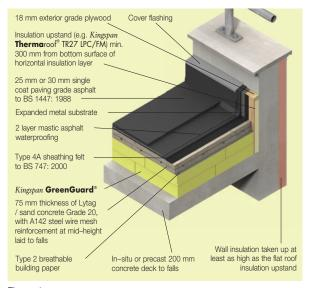


Figure 1

U-values (W/m²-K)			
Insulant Thickness (mm)	Kingspan GreenGuard <sup>®</sup> GG300**		
120 (60 + 60)	X		
130 (60 + 70)*	0.25		
140 (70 + 70)	0.23		
150 (50 + 50 + 50)	0.21		
160 (60 + 50 + 50)*	0.20		
170 (60 + 60 + 50)*	0.19		
180 (60 + 60 + 60)	0.18		
190 (70 + 60 + 60)*	0.18		
200 (70 + 70 + 60)*	0.17		
210 (70 + 70 + 70)	0.16		
220 (60 + 60 + 100)*	0.15		
230 (60 + 70 + 100)*	0.15		
240 (70 + 70 + 100)*	0.14		
250 (60 + 70 + 120)*	0.14		
260 (70 + 70 + 120)*	0.13		
270 (70 + 100 + 100)*	0.13		
280 (60 + 100 + 120)*	0.12		
290 (70 + 100 + 120)*	0.12		
300 (100 + 100 + 100)	0.11		
320 (100 + 100 + 120)*	0.11		
340 (100 + 120 + 120)*	0.10		

Where there are multiple layers of insulation of different thicknesses the thickest insulation board is installed first.

<sup>\*\*</sup> The above table contains figures for Kingspan GreenGuard® GG300 only. Please consult the Kingspan Insulation Technical Service Department or U-value Calculator (see rear cover) for calculations for other products in the range.

NB Refer to local distributor or Kingspan Insulation price list for current stock and non-stock sizes.

NB Kingspan GreenGuard® may be delivered in packaging bearing alternative product branding.

#### Loading Bays, Service Decks and Commercial Vehicles

# (Design Should be Verified as to Suitability for Specific Wheel Loads)

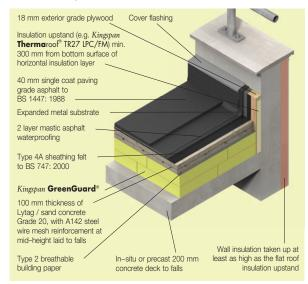


Figure 2

U-values (W/m²-K)			
Insulant Thickness (mm)	Kingspan <b>GreenGuard®</b> GG500**		
120 (60 + 60) 130 (80 + 50)*	<b>X</b> 0,25		
140 (80 + 60)*	0.23		
150 (100 + 50)*	0.21		
160 (100 + 60)*	0.20		
180 (100 + 80)*	0.18		
200 (100 + 100)	0.17		
210 (80 + 80 + 50)*	0.16		
220 (80 + 80 + 60)*	0.15		
240 (80 + 80 + 80)	0.14		
260 (100 + 80 + 80)*	0.13		
280 (100 + 100 + 80)*	0.12		
300 (100 + 100 + 100)	0.11		

<sup>\*</sup> Where there are multiple layers of insulation of different thicknesses the thickest insulation board is installed first.

NB Kingspan **GreenGuard®** may be delivered in packaging bearing alternative product branding.

U-values (W/m²·K)			
Insulant Thickness (mm)	Kingspan <b>GreenGuard®</b> GG700**		
120 (60 + 60)	X		
140 (80 + 60)*	0.23		
160 (80 + 80)	0.21		
180 (100 + 80)*	0.18		
200 (100 + 100)	0.17		
220 (80 + 80 + 60)*	0.15		
240 (80 + 80 + 80)	0.14		
260 (100 + 80 + 80)*	0.13		
280 (100 + 100 + 80)*	0.12		
300 (100 + 100 + 100)	0.11		

<sup>\*</sup> Where there are multiple layers of insulation of different thicknesses the thickest insulation board is installed first.

# **Design Considerations**

#### Linear Thermal Bridging

#### **Basic Principles**

Linear thermal bridging describes the heat loss / gain that occurs at junctions between elements e.g. where an external wall meets the roof, or at junctions around openings in the building fabric where the thermal insulation layer is discontinuous e.g. sills, jambs and lintels.

Interruptions within the insulation layer by materials with poorer insulating properties can result in a thermal bridge, which in turn can lead to problems of condensation and mould growth, especially if there is a drop in surface temperature.

The heat flow at these junctions and opening locations, over and above that through the adjoining plane elements, is the linear thermal transmittance of the thermal bridge: measured in W/m·K; referred to as a 'psi-value'; and expressed as a ' $\psi$ -value'.

The lower the  $\psi$ -value, the better the performance.  $\psi$ -values are taken into account in the calculation methodologies e.g. the Standard Assessment Procedure (SAP) that are used to assess the operational CO $_2$  emissions and, where applicable, the fabric energy efficiency of buildings.

 $\psi\text{--values}$  can comprise either, or a combination of, approved, calculated or assumed values.

#### **Reducing Linear Thermal Bridging**

Detailing at junctions to minimise the effects of thermal bridging and the associated risk of condensation or mould growth is important. There are some simple design considerations that can be adopted to help mitigate the risks and to reduce heat losses.

Care is required to ensure continuation of insulation wherever possible between the wall and roof for best thermal performance. Where this is not possible, the roof and wall insulation should be overlapped and ideally, insulation material introduced between.

Parapet detailing can represent a good, low heat loss approach, with insulation continuity maintained using an insulated upstand to reduce cold bridging. A minimum 25 mm thick *Kingspan* **Therma**roof® TR27 LPC/FM upstand should be used around the perimeter of the roof on the internal façade of parapets. The upstand should extend a minimum of 150 mm above the roof insulation and achieve a minimum distance of 300 mm between the top of the insulation upstand and the bottom of the horizontal roof insulation. Wall insulation should be carried up into parapets at least as high as the flat roof insulation upstand.

<sup>\*\*</sup> The above table contains figures for Kingspan GreenGuard® GG500 only. Please consult the Kingspan Insulation Technical Service Department or U-value Calculator (see rear cover) for calculations for other products in the range.

NB Refer to local distributor or Kingspan Insulation price list for current stock and non-stock sizes.

<sup>\*\*</sup> The above table contains figures for Kingspan GreenGuard® GG700 only.

Please consult the Kingspan Insulation Technical Service Department or U-value
Calculator (see rear cover) for calculations for other products in the range.

NB Refer to local distributor or Kingspan Insulation price list for current stock and non-stock sizes.

NB Kingspan GreenGuard® may be delivered in packaging bearing alternative product branding.

# **Design Considerations**

Where possible, insulate around internal rainwater downpipes and other pipes that penetrate the roof if they pass through spaces with a high humidity and if any condensate will damage the structure or internal finishes. Use *Kingspan* **GreenGuard**® around the pipe outlet and wrap joints with vapour resistant tape to restrict water vapour from reaching the pipe.

Where guttering is incorporated within a flat roof construction, this should be accounted for within the overall thermal design of the roof via an area—weighted calculation for the whole roof; the risk of localised interstitial condensation from reduced insulation provision at the gutter should be considered.

Where an Internal gutter is formed, where practicable, vertical insulation can be used to reduce thermal bridging.

#### Responsible Sourcing

Kingspan GreenGuard® GG300\* produced at Kingspan Insulation's Selby, North Yorkshire manufacturing facility is manufactured under a management system certified to ISO 14001: 2015.

\* The above information is correct at the time of writing for the following thicknesses: 30, 40, 50, 60 and 70 mm.

NB The above information is correct at the time of writing. Please confirm at the point of need by contacting Kingspan Insulation's Technical Service Department (see rear cover), from which copies of Kingspan Insulation's certificates can be obtained.

#### Sustainability & Responsibility

Kingspan Insulation has a long-term commitment to sustainability and responsibility: as a manufacturer and supplier of insulation products; as an employer; as a substantial landholder; and as a key member of its neighbouring communities.

A report covering the sustainability and responsibility of Kingspan Insulation Ltd's British operations at its Pembridge, Herefordshire and Selby, North Yorkshire manufacturing facilities is available at

www.kingspaninsulation.co.uk/sustainabilityandresponsibility.

#### Specification Clause

Kingspan GreenGuard® should be described in the specification as:-

The roof insulation shall be *Kingspan* **GreenGuard**® GG300 / GG500 / GG700 (delete as appropriate) \_\_\_\_mm thick: comprising high performance rigid extruded polystyrene insulation. The product shall be manufactured, with a blowing agent that has zero Ozone Depletion Potential (ODP) and low Global Warming Potential (GWP); under a management system certified to ISO 9001: 2015; and shall be installed in accordance with the instructions issued by Kingspan Insulation Limited.

#### **NBS Specifications**

Details also available in NBS Plus. NBS users should refer to clause(s): J21 440, J31 340, J41 440 (Standard and Intermediate)



#### **Product Selection**

The high compressive strength of *Kingspan* **GreenGuard**® makes it particularly suitable for use in car park applications where there are likely to be heavy loads.

Consideration must be given to which *Kingspan* **GreenGuard**® product is most appropriate for the required application. A table of the key distinguishing features is shown below.

Product	Thermal Conductivity (W/m·K)	Density (kg/m³)	Compressive Strength at 10% compression (kPa)
Kingspan <b>GreenGuard®</b> GG300	0.034 - 0.036	30	300
Kingspan <b>GreenGuard®</b> GG500	0.034 - 0.036	35	500
Kingspan <b>GreenGuard®</b> GG700	0.034 - 0.036	45	700

#### Design Loads & Roof Structure

Whilst almost any form or roof deck (timber, metal or concrete) can be used with protected membrane roofing systems, the traffic load and additional dead load from the ballast layer invariably limits this type of roof to concrete decks.

Data on specific concentrated loads is contained in BS EN 1991-1-1: 2002 (Eurocode 1. Actions on structures. General actions. Densities, self-weight, imposed loads for buildings) and BS EN 1991-1-7:2006 + A1: 2014 (Eurocode 1. Actions on structures. General actions. Accidental actions). Department of Transport departmental standard BD 21/84 gives typical single wheel loads, depending on the type of vehicle, that act over a 150 mm square or 170 mm diameter contact area. The tyre pressure is taken as 1.1 N/mm², in practice real tyre pressures are lower than this thus giving a lower load intensity.

Vehicle Type (Weight in Tonnes)	Nominal Single Wheel Load (kN)
Cars and vans (<3)	25
Vehicles generally (3 – 7.5)	50
Vehicles generally (7.5 – 40)	100
Fire engines (up to 60 kN axle load)	30
Fire engines (up to 120 kN axle load)	60

#### Falls

The fall on a car park deck, constructed using *Kingspan* **GreenGuard**®, is normally provided by the screed being laid to falls directed towards the rainwater outlets. The fall should be smooth and steep enough to prevent the formation of rainwater ponds. In order to ensure adequate drainage, BS 6229: 2003 (Flat roofs with continuously supported coverings. Code of practice) recommends uniform gradients of not less than 1 in 80. However, because of building settlement, it is advisable to design in even greater falls.

#### Roof Waterproofing

Kingspan GreenGuard® is suitable for use with mastic asphalt waterproofing systems. Mastic asphalt waterproofing should be laid, where applicable, in accordance with BS 8218: 1998 (Code of practice for mastic asphalt roofing). Mastic asphalt should always be laid over an isolating layer of loose–laid Type 4A sheathing felt to BS EN 13707: 2013 (Flexible sheets for waterproofing. Reinforced bitumen sheets for roof waterproofing. Definitions and characteristics), itself laid over a layer of Lytag / sand concrete, Grade 20, laid to falls with A142 steel wire mesh reinforcement at mid–height. The exposed face of insulation upstands, at parapets and abutments, must be lined with 18 mm exterior grade plywood, prior to the mastic asphalt waterproofing being laid. The plywood is used as an anchor point for the expanded metal substrate onto which the vertical mastic asphalt is laid.

#### Water Vapour Control

There is no requirement for a vapour control layer on car park decks where *Kingspan* **GreenGuard**® is overlaid with screed and a mastic asphalt finish. However, this type of roof build up can not be used on high humidity buildings.

### Sitework

#### Insulation Boards

- Concrete decks should be clean, dry, without large projections, steps or gaps.
- Start laying the Kingspan GreenGuard® insulation boards from the point of access to the roof.
- Insulation boards should always be loose–laid break– bonded, either with their long edges at right angles to the edge of, or diagonally across the roof, and with joints lightly butted. There should be no gaps at abutments.
- If two or more layers of insulation are required, they should be horizontally offset relative to each other so that, as far as possible, the board joints in any two adjacent layers do not coincide with each other (see Figure 3).

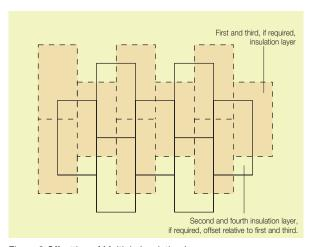


Figure 3 Offsetting of Multiple Insulation Layers

- Roof-light or ventilator kerbs etc. should always insulated with Kingspan Thermaroof® TR27 LPC/FM to the same U-value as the general roof area.
- A 25 mm thick Kingspan Thermaroof® TR27 LPC/FM upstand should be used around the perimeter of the roof on the internal façade of parapets.
- A minimum distance of 300 mm should be maintained between the top of the insulation upstand and the bottom of the horizontal roof insulation.
- Boards can be laid in any weather but, due to the light weight of the boards, care must be taken in windy conditions.

### Sitework

#### Screed and Mastic Asphalt

- A Type 2 breathable building paper should be laid over the boards and turned up at abutments.
- Reinforcement can then be fixed and the concrete poured and compacted in accordance with BS EN 1992-1-1: 2004 + A1: 2014 (Eurocode 2: Design of concrete structures. General rules and rules for buildings).
- The mastic asphalt waterproofing is installed in accordance with the membrane manufacturer's instructions, over the whole insulated area including any insulation upstands.

#### General

#### Cutting

- Cutting should be carried out either by using a fine toothed saw, a hot wire system or by scoring with a sharp knife and snapping the board over a straight edge.
- Ensure accurate trimming to achieve close-butting joints and continuity of insulation.

#### **Availability**

 Kingspan GreenGuard® is available through specialist insulation distributors and selected roofing merchants throughout the UK and Ireland.

#### **Packaging and Storage**

- The polyethylene packaging of Kingspan Insulation products, which is recyclable, should not be considered adequate for outside protection.
- Ideally, boards should be stored inside a well ventilated building. If, however, outside storage cannot be avoided, then the boards should be stacked clear of the ground and covered with a pale pigmented polythene sheet or weatherproof tarpaulin.
- Kingspan GreenGuard® should not be left in the sun covered by either a transparent or a dark plastic sheet, since in both cases, board temperatures can build up to a level hot enough to appreciably alter their dimensions or warp them.

#### **Health and Safety**

- Kingspan Insulation products are chemically inert and safe to use.
- A Safety Information Data Sheet for this product is available from the Kingspan Insulation website www.kingspaninsulation.co.uk/safety or www.kingspaninsulation.ie/safety.

Warning – do not stand on or otherwise support your weight on this product unless it is fully supported by a load-bearing surface.

## **Product Details**

#### Composition

Kingspan **GreenGuard**® GG300, GG500 and GG700 are high performance rigid extruded polystyrene



insulants with fibre–free cores. They are manufactured with a blowing agent that has zero Ozone Depletion Potential (ODP) and low Global Warming Potential (GWP) and have a smooth, dense skin on both faces.

#### Standards and Approvals

Kingspan GreenGuard® GG300\* produced at Kingspan Insulation's Selby, North Yorkshire manufacturing facility is manufactured to the highest standards under a management system certified to ISO 9001: 2015 (Quality management systems. Requirements), ISO 14001: 2015 (Environmental Management Systems. Requirements), BS / I.S OHSAS 18001: 2007 (Health and Safety Management Systems. Requirements) and ISO 50001: 2011 (Energy management systems. Requirements).

\* The above information is correct at the time of writing for the following thicknesses: 30, 40, 50, 60 and 70 mm.

NB The above information is correct at the time of writing. Please confirm at the point of need by contacting Kingspan Insulation's Technical Service Department (see rear cover), from which copies of Kingspan Insulation's certificates can be obtained.

#### Standard Dimensions

All products in the *Kingspan* **GreenGuard**® range are available in the following standard size:

Nominal Dimension		Availability
Length	(m)	1.25
Width	(m)	0.6
Insulant Thickness	(mm)	Refer to local distributor or
		Kingspan Insulation price list for
		current stock and non-stock sizes.
Edge Profile		Rebated

#### Compressive Strength

The compressive strength of *Kingspan* **GreenGuard**® is as follows:

Kingspan GreenGuard® GG300 – 300 kPa; Kingspan GreenGuard® GG500 – 500 kPa; and Kingspan GreenGuard® GG700 – 700 kPa,

at 10% compression, when tested to EN 826: 2013 (Thermal insulating products for building applications. Determination of compression behaviour).

#### Thermal Expansion

The linear thermal expansion coefficient of *Kingspan* **GreenGuard**® is 0.07 mm/m·K.

#### Water Vapour Resistivity

The products typically achieve a resistivity greater than 750 MN.s/g.m, when tested in accordance with EN 12086: 2013 (Thermal insulating products for building applications. Determination of water vapour transmission properties).

### Absorption of Moisture

Kingspan **GreenGuard**® is highly resistant to water absorption. It is resistant to the passage of water vapour, and unaffected by repeated freeze / thaw cycles.

#### Durability

If correctly installed, *Kingspan* **GreenGuard**® can have an indefinite life. Its durability depends on the supporting structure and the conditions of its use.

#### Resistance to Solvents, Fungi & Rodents

Kingspan GreenGuard® is resistant to most commonly occurring construction materials such as lime, cement, plaster, anhydrous gypsum, solvent–free bituminous compounds, water–based wood preservatives, as well as alcohols, acids and alkalis. Certain organic materials such as solvent–based wood preservatives, coal tar and derivatives (creosote), paint thinners and common solvents (e.g. acetone, ethyl acetate, petrol, toluene and white spirit) will attack Kingspan GreenGuard®, resulting in softening, shrinkage and possible dissolution, with a consequent loss of performance.

*Kingspan* **GreenGuard**® does not provide any food value to vermin and is not normally attractive to them.

#### Fire Performance

Kingspan **GreenGuard**®, when used within an inverted roof system meets the National requirements for external fire exposure when covered with an inorganic material i.e. 50 mm gravel or 40 mm paving slabs. For specifications without the paving slabs or concrete please consult the manufacturer of the specific external weatherproofing / ballast for their fire classification details.

Further details on the fire performance of Kingspan Insulation products may be obtained from the Kingspan Insulation Technical Service Department (see rear cover).

#### Maximum Service Temperature

*Kingspan* **GreenGuard**<sup>®</sup> should not be brought into direct contact with high temperature heat sources. The maximum service temperature of *Kingspan* **GreenGuard**<sup>®</sup> is 75°C.

#### Thermal Properties

The λ-values and R-values detailed below are determined in accordance with the EN 13164: 2012 + A1: 2015 (Thermal insulation products for buildings – Factory made extruded polystyrene foam (XPS products) – Specification).

#### **Thermal Conductivity**

The boards achieve a thermal conductivity (λ–value) of *Kingspan* **GreenGuard**® GG300 is: 0.034 W/m·K (insulant thickness 30 mm); 0.035 W/m·K (insulant thickness 40 – 50 mm); and 0.036 W/m·K (insulant thickness > 50 mm).

#### Kingspan GreenGuard® GG500 is:

 $0.034 \text{ W/m} \cdot \text{K}$  (insulant thickness 40 - 60 mm); and  $0.036 \text{ W/m} \cdot \text{K}$  (insulant thickness > 60 mm).

#### Kingspan GreenGuard® GG700 is:

0.034 W/m·K (Insulant thickness 40 – 60 mm); and 0.036 W/m·K (insulant thickness > 60 mm).

#### **Thermal Resistance**

Thermal resistance (R-value) varies with thickness and is calculated by dividing the thickness of the board (expressed in metres) by its thermal conductivity. The resulting number is rounded down to the nearest 0.05 (m²·K/W).

Insulant Thickness	Thermal Resistance (m²·K/W)			
(mm)	GG300	GG500	GG700	
30	0.85	-	-	
40	1.10	1.15	1.15	
50	1.40	1.45	1.45	
60	1.60	1.75	1.75	
70	1.90	1.90	1.90	
80	2.20	2.20	2.20	
100	2.75	2.75	2.75	
120	3.30	3.30	3.30	
140	3.85	3.85	3.85	

NB Multiple layers of insulation are required for higher thermal resistances

NB Refer to local distributor or Kingspan Insulation price list for current stock and non-stock sizes.

NB Where a hyphen is shown the thickness is not available.

NB Kingspan **GreenGuard®** may be delivered in packaging bearing alternative product branding.

### Contact Details

#### **Customer Service**

For quotations, order placement and details of despatches please contact the Kingspan Insulation Customer Service Department on the numbers below:

UK - Tel: +44 (0) 1544 388 601

- email: customerservice@kingspaninsulation.co.uk

Ireland - Tel: +353 (0) 42 979 5000

- email: info@kingspaninsulation.ie

#### Literature & Samples

Kingspan Insulation produces a comprehensive range of technical literature for specifiers, contractors, stockists and end users. The literature contains clear user friendly advice on typical design; design considerations; thermal properties; sitework and product data.

For copies please contact the Kingspan Insulation Marketing Department, or visit the Kingspan Insulation website, using the details below:

UK - Tel: +44 (0) 1544 387 384

- email: literature@kingspaninsulation.co.uk

- www.kingspaninsulation.co.uk/literature

Ireland - Tel: +353 (0) 42 979 5000

– email: info@kingspaninsulation.ie– www.kingspaninsulation.ie/literature

#### Tapered Roofing

For technical guidance, quotations, order placement and details of despatches please contact the Kingspan Insulation Tapered Roofing Department on the numbers below:

UK - Tel: +44 (0) 1544 387 383

- email: tapered@kingspaninsulation.co.uk

Ireland - Tel: +353 (0) 42 975 4297

- email: tapered@kingspaninsulation.ie

#### Technical Advice / Design

Kingspan Insulation supports all of its products with a comprehensive Technical Advisory Service. Calculations can be carried out to provide U-values, condensation / dew point risk, required insulation thicknesses etc...

U-value calculations can also be carried out on the Kingspan Insulation U-value Calculator, available for free online at www.uvalue-calculator.co.uk or downloaded as an App.



The Kingspan Insulation Technical Service Department can also give general application advice and advice on design detailing and fixing etc... Site surveys are also undertaken as appropriate.

The Kingspan Insulation British Technical Service Department operates under a management system certified to the BBA Scheme for Assessing the Competency of Persons to Undertake U-value and Condensation Risk Calculations.

Please contact the Kingspan Insulation Technical Service Department on the numbers below:

UK - Tel: +44 (0) 1544 387 382

- email: technical@kingspaninsulation.co.ukIreland- Tel: +353 (0) 42 975 4297

- email: technical@kingspaninsulation.ie

#### **General Enquiries**

For all other enquiries contact Kingspan Insulation on the numbers below:

UK - Tel: +44 (0) 1544 388 601

- email: info@kingspaninsulation.co.uk

Ireland - Tel: +353 (0) 42 979 5000

- email: info@kingspaninsulation.ie

Kingspan Insulation Ltd. reserves the right to amend product specifications without prior notice. Product thicknesses shown in this document should not be taken as being available ex-stock and reference should be made to the current Kingspan Insulation price-list or advice sought from Kingspan Insulation's Customer Service Department (see above left). The information, technical details and fixing instructions etc. included in this literature are given in good faith and apply to uses described. Recommendations for use should be verified for suitability and compliance with actual requirements, specifications and any applicable laws and regulations. For other applications or conditions of use, Kingspan Insulation offers a Technical Advisory Service (see above), the advice of which should be sought for uses of Kingspan Insulation products that are not specifically described herein. Please check that your copy of this literature is current by contacting the Kingspan Insulation Marketing Department (see left).



#### Kingspan Insulation Ltd

Pembridge, Leominster, Herefordshire HR6 9LA, UK Castleblayney, County Monaghan, Ireland

www.kingspaninsulation.co.uk www.kingspaninsulation.ie